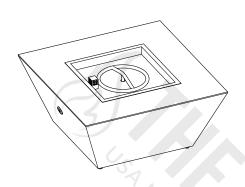
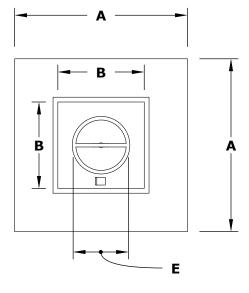
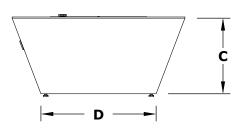
PLYMOUTH SQUARE FIRE PIT WOODGRAIN CONCRETE



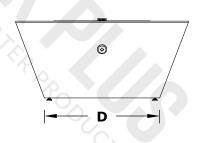




ISOMETRIC VIEW



RIGHT SIDE VIEW



TOP VIEW

FRONT SIDE VIEW

PART NUMBER	Α	В	С	D	E	BTU
OPT-PLMS36LW	36"	18"	24"	24"	12"	65,000
OPT-PLM36	36"	18"	24"	24"	12"	65,000
OPT-PLMS48LW	48"	24"	24"	33"	18"	160,000
OPT-PLMS48	48"	24"	24"	33"	18"	160,000

Fire Pit Material: Wood Grain Concrete Pan Material: 304 Stainless Steel Burner Material: 304 Stainless Steel Standard 1" Flange on all pans Standard 2" Depth on all pans

110V ELECTRONIC IGNITION ANSI Z21.97-(2017) / CSA 2.41-(2017)



Match Lit Unit Includes: Pan, Burner, Gas Orifice, Gas Hoses, Key Valve, Key, 110v Ignition Unit Includes: Pan, Burner, Gas Orifice, Gas Hoses, Key Valve, Key, Plug & Play Electronic Valve, Pilot Igniter.

Drawn By	Murguia M.		
Date Created	April 28, 2022		