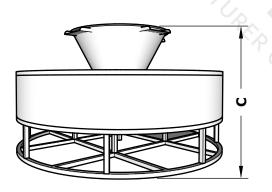
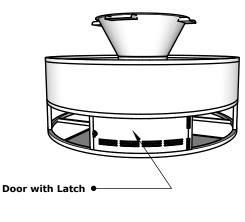
60" Olympian with Cazo -3 Way Spill

Copper





FRONT SIDE VIEW



RIGHT SIDE VIEW

SPECIFICATION

PART NUMBER	Α	В	С	GPM
OPT-OLR60E-LP	60"	12"	36"	45-60
OPT-OLR60E-NP	60"	12"	36"	45-60

Gas Requirements

Gas Type: Natural Gas or Propane Gas Inlet: 1/2" NPT Female Total BTU: 65K - 125K

**All Electronic Units are CSA Certified

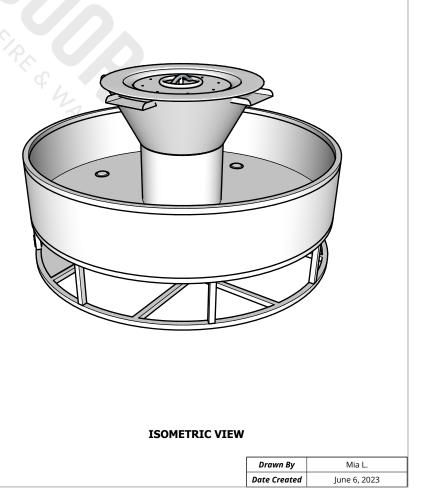


What's Included?

Low Voltage Unit:

-Fire Pan, Burner, Gas Orfice, Gas Hose, Key Valve with Key, Low Voltage Electronic Valve, Pilot Ignitor

Standard 2" Depth on all pans



Proprietary & Confidential: The information contained in this drawing is the sole property of The Outdoor Plus. Any reproduction or as a whole without written permission of The Outdoor Plus is prohibited.