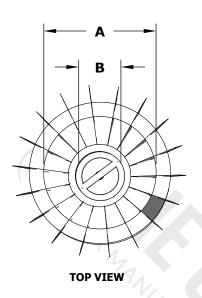
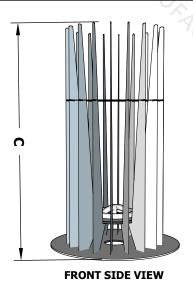
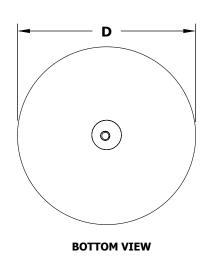
The Starlight Fire Sculpture

Metal - Powder Coat/ Corten Steel/ Stainless Steel









SPECIFICATION

PART NUMBER	Α	В	С	D	вти
TFL-STLT24	10"	6"	30"	24"	35K
TFL-STLT36	24"	12"	48"	30"	65K

Gas Requirements

Gas Type: Natural Gas or

Propane

Gas Inlet: 1/2" NPT Female

*All Match Lit Units up to 65K BTU are LC Certified **All Electronic Units are CSA Certified



What's Included?

Match Lit Unit:

- Fire Pan, Burner, Gas Orfice, Gas Hose, Key Valve with Key Low Voltage Unit:

-Fire Pan, Burner, Gas Orfice, Gas Hose, Key Valve with Key, Low Voltage Electronic Valve, Pilot Ignitor

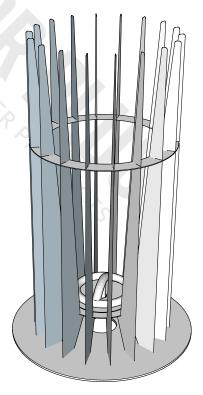
Plug & Play Unit:

-Fire Pan, Burner, Gas Orfice, Gas Hose, Key Valve with Key, Plug & Play Electronic Valve, Pilot Ignitor

-110V ELECTRONIC IGNITION

ANSI Z21.97-(2017) / CSA 2.41-(2017)

Standard 2" Depth on all pans



ISOMETRIC VIEW

Drawn By	Mia L.		
Date Created	July 19, 2023		

Proprietary & Confidential: The information contained in this drawing is the sole property of The Outdoor Plus. Any reproduction or as a whole without written permission of The Outdoor Plus is prohibited.