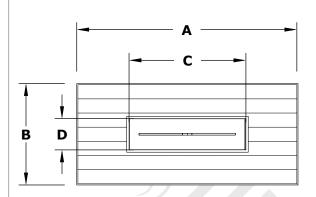
Alameda Fire Table

Powder Coated Base / Composite Wood Top



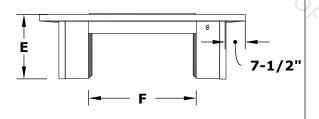


SPECIFICATION

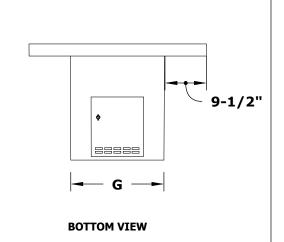
PART NUMBER	Α	В	С	D	E	F	G
OPT-ALMWP60	60"	44"	141/2"	131/2"	31"	17"	25"
OPT-ALMWP72	72"	44"	26½"	131/2"	31"	29"	25"
OPT-ALMWP84	84"	44"	381/2"	131/2"	31"	41"	25"
OPT-ALMWP96	96"	44"	50½"	13½"	31"	53"	25"

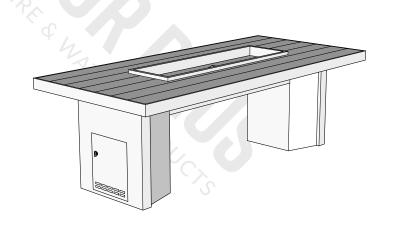
Match Lit Unit Includes: Pan, Burner, Key Valve, Gas Orifice, Gas Hoses 110v Plug & Play Ignition Unit Includes: Pan, Burner, Key Valve, Gas Orifice, Gas Hoses, 110V Plug & Play Electronic Valve, Pilot Igniter.

TOP VIEW



FRONT SIDE VIEW





ISOMETRIC VIEW

Drawn By	Daniel M			
Date Created	March 28, 2024			

Proprietary & Confidential: The information contained in this drawing is the sole property of The Outdoor Plus. Any reproduction or as a whole without written permission of The Outdoor Plus is prohibited.